

# Guide for Gbets



# Registration

No account registration required. Once funds have been loaded, eVoucher.mobi will automatically open an account. Load funds/Top-Up:



### Cash deposit

Visit any Shoprite, Checkers or USave store and ask to make a "mobile payment". The user gives the teller cash only. Terminal has 2 options - WiCode and Cell Number, user selects WiCode and punches in 228 and their 10 digit SA cell number, e.g 2280821234567.

Funds are allocated to the account and the user receives a Welcome SMS. Up to R2000 daily can be deposited, R15 flat fee charged by the store.

E.g. If you deposit R2000, R1985 is allocated to your wallet.

## **Account activation**

The Welcome SMS includes the user's account password and login options - Web: (https://trade.evoucher.mobi) or USSD (\*120\*7687#). Username is the user's SA cell number, e.g. 0821234567

This process only happens once. For future top-ups, users EFT funds or deposit cash as mentioned above. User will login to their accounts to see available cash and voucher balances





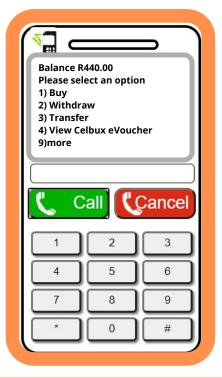


# Create a voucher for Gbets deposit

1

Log into eVoucher.mobi Account - \*120\*7687# - type in password. Once logged in you can view your available balance

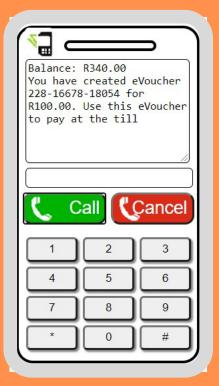




- 2
- Select option 1 "Buy".
- Enter the amount.
- You receive immediate confirmation of voucher created voucher number will be displayed on the screen and can be used to make Gbets deposit.





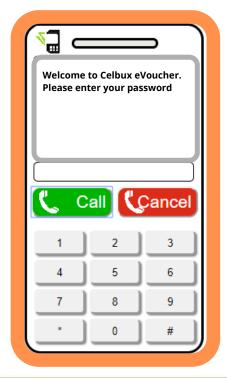




### Create a voucher for withdrawal

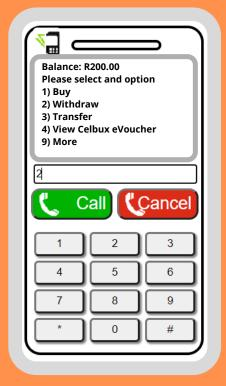
1

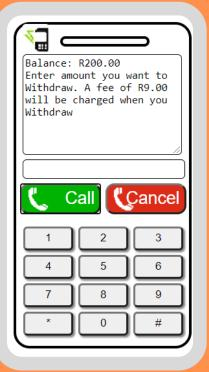
Log into eVoucher.mobi Account - \*120\*7687# - type in password. Once logged in you can view your available balance

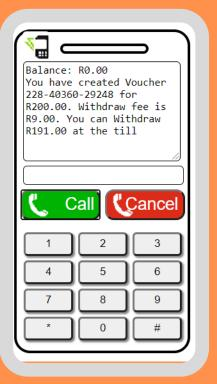




- 2
- Select option 2 "Withdraw".
- Enter the amount.
- You receive immediate confirmation of voucher created voucher number will be displayed on the screen. A R9 fee is applicable for Withdrawals.
- Withdrawals can be made at Shoprite, Checkers, Usave, Pick n Pay and Boxer stores.









# **View Vouchers (USSD)**

Log into eVoucher.mobi Account - \*120\*7687# - type in password.





- Select option 4 "View eVouchers."
  - $^{m{ extsf{Y}}}$   $m{\circ}$  Your wallet balance will be displayed, together with active voucher numbers and amounts.



